



# 4D BCI CAUTIOUS FUND OF FUNDS (A)

## MINIMUM DISCLOSURE DOCUMENT | 30 SEPTEMBER 2023

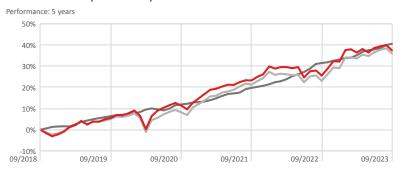
### **INVESTMENT OBJECTIVE**

The primary investment objective of the portfolio is to provide the investor with a high level of income while preserving capital in real terms.

### **INVESTMENT POLICY**

The composition of the portfolio shall reflect the investment structure of a retirement fund with a cautious risk profile and will comply with prudential guidelines. Investments to be included in the portfolio will, apart from assets in liquid form, consist of participatory interests and other forms of participation of local and global collective investment schemes. The underlying portfolios may invest in, amongst others, equity securities, property securities, non-equity securities, interest bearing securities, money market instruments, preference shares, bonds and other interest bearing instruments and securities.

## PERFORMANCE (Net of Fees)



4D BCI Cautious Fund of Funds (A)

\_\_ ASISA Category

Fund Benchmark						
Cumulative (%)	1 Year	3 Years	5 Years	10 Years	Since Inception	
Fund	9.55	23.40	37.44	86.59	129.72	
Fund Benchmark	6.91	25.56	40.52	101.26	134.20	
ASISA Category	10.46	25.58	35.90	89.00	137.61	
Annualised (%)						
Fund	9.55	7.26	6.57	6.44	7.16	
Fund Benchmark	6.91	7.88	7.04	7.24	7.34	
ASISA Category	10.46	7.89	6.33	6.57	7.46	
Inception date: 23 Sep 2011						

### **Risk Statistics** Fund / Fund Benchmark

Standard Deviation	1 Year	3 Years	Maximum Drawdown	1 Year	3 Years
Fund	6.08%	5.46%	Fund	-1.77%	-3.96%
Fund Benchmark	1.17%	1.27%	Fund Benchmark	-	-

Highest and Lowest: Calendar year performance since inception							
Fund	High	13.08%	Fund Benchmark	High	14.03%		
	Low	0.38%		Low	2.26%		

### **MONTHLY RETURNS (%)**

	JAN	FEB	MAR	APR	MAY	JUN	JUL	AUG	SEP	OCT	NOV	DEC	YTD
2023	4.1	0.3	-1.1	1.2	-1.2	1.6	0.6	0.5	-1.8	-	-	-	4.04
2022	-0.7	0.5	0.0	-0.4	0.4	-3.7	2.3	0.3	-1.9	2.7	2.7	-0.1	1.80
2021	1.9	1.6	0.4	0.8	0.8	-0.1	1.1	0.7	-0.1	1.4	0.9	2.9	13.08
2020	1.2	-2.2	-5.9	6.1	2.4	1.2	1.1	0.9	-1.1	-1.6	2.9	1.8	6.52
2019	1.4	2.0	1.0	1.9	-1.6	1.4	0.0	1.0	0.6	1.3	0.0	0.9	10.16
2018	0.3	-0.8	-0.9	2.0	-1.1	1.9	0.2	2.5	-1.3	-1.7	-1.4	0.9	0.38

Annualised return is the weighted average compound growth rate over the period measured.

# **FUND INFORMATION**

Portfolio Manager: 4D Wealth Management Launch date: 23 Sep 2011 R 118 704 521 Portfolio Value: NAV Price (Fund Inception): 100 cents 158.47 cents NAV Price as at month end: JSE Code: **MDCU** ISIN Number: ZAE000159596

ASISA Category: SA - Multi Asset - Low Equity

CPI + 2% p.a. Fund Benchmark: Minimum Investment Amount: None

#Monthly Fixed Admin Fee: Refer page 2 notes

Valuation: Daily Valuation time: 08:00 (T+1) Transaction time: 14:00 Regulation 28: Yes

**FEE STRUCTURE** 

Annual Service Fee: (A) 1.15%; (S1) 1.15% (Incl. VAT) Performance Fee:

None

\* Total Expense Ratio (TER): Jun 23: 2.23% (PY: 2.23%) Performance fees incl in TER: Jun 23: 0.00% (PY: 0.00%) **Portfolio Transaction Cost:** Jun 23: 0.16% (PY: 0.16%) Jun 23: 2.39% (PY: 2.39%) Total Investment Charge: All percentages include VAT, where applicable

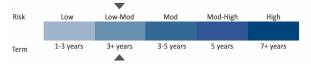
## Income Distribution (cpu)

Oct-22	Nov-22	Dec-22	Jan-23	Feb-23	Mar-23
-	-	0.79	-	-	2.62
Apr-23	May-23	Jun-23	Jul-23	Aug-23	Sep-23
-	_	0.74	_	_	2.04

Date of Income Declaration: Date of Income Payment:

31 Mar/30 Jun/30 Sep/31 Dec 2nd working day of Apr/Jul/Oct/Jan

## **RISK PROFILE**



### Low - Moderate Risk

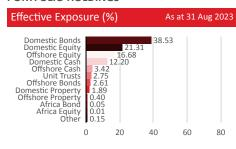
- Where the asset allocation contained in this MDD reflects offshore and equity exposure, the portfolio is exposed to currency and equity risks.
- The portfolio is exposed to default and interest rate risks.
- Therefore, it is suitable for medium term investment horizons.
- The expected potential long-term investment returns are lower but less volatile over the medium to long term than higher risk portfolios.

# 4D BCI CAUTIOUS FUND OF FUNDS (A)

## MINIMUM DISCLOSURE DOCUMENT | 30 SEPTEMBER 2023



#### PORTFOLIO HOLDINGS



Top Holdings (%) As at 31 Aug 2023 Allan Gray Bond A 13.9 Ninety One Cautious Managed H 10.0 Coronation Balanced Defensive P 10.0 PSG Stable D 10.0 10X Defensive B 9.9 Allan Gray Stable C 9.9 360NE BCI Equity D 7.5 4D BCI Flexible A 7.4 Coronation Global Optimum Gr[ZAR] FF P 7.1 MI-PLAN IP Enhanced Income A1 5.9

Derivative exposure included above (look-through on underlying funds included) 0.04%

### INFORMATION AND DISCLOSURES

#### Rick

Certain investments - including those involving futures, options, equity swaps, and other derivatives may give rise to substantial risk and might not be suitable for all investors. Where foreign securities are included in the portfolio there may be additional risks such as potential constraints on liquidity and repatriation of funds, macroeconomic risk, political risk, foreign exchange risk, tax risk, settlement risk as well as potential limitations on the availability of market information.

## \* Total Expense Ratio (TER)

Please note: A higher TER ratio does not necessarily imply a poor return, nor does a low TER imply a good return. The current TER cannot be regarded as an indication of future TER's. Transaction Costs are a necessary cost in administering the Fund and impacts Fund returns. It should not be considered in isolation as returns may be impacted by many other factors over time including market returns, the type of Fund, the investment decisions of the investment manager and the TER. The prior year ("PY") TER and Transaction cost calculations are based upon the portfolio's direct costs for the financial year ended 30 June 2023, whilst the underlying portfolios' ratio and cost calculations are based upon their most recent published figures, being 30 June 2023.

#### **Effective Annual Cost:**

Boutique Collective Investments adopted the ASISA Standard on Effective Annual Cost ("EAC"). The EAC measure allows you to compare charges on your investments as well as their impact on your investment returns prior to investing. For further information regarding the ASISA Standard on Effective Annual Cost and access to the EAC calculator please visit our website at www.bcis.co.za. BCI calculates the EAC as per the ASISA standard for a period of 3 years up till the most recent TER reporting period.

#Monthly Fixed Admin Fee: R15 excl. VAT which will apply to all direct investor accounts with balances of less than R100 000 at month end, unless an investor transacts online, in which case no such fee will be levied.

#### **Total Investment Charges**

* Total Expense Ratio (TER)	Transactional Cost (TC)	Total Investment Charge (TER & TC)
2.23%	0.16%	2.39%
Of the value of the Fund was incurred as expenses relating to the administration of the Fund.	Of the value of the Fund was incurred as costs relating to the buying and selling of the assets underlying the Fund.	Of the value of the Fund was incurred as costs relating to the investment of the Fund.

# **FAIS Conflict of Interest Disclosure**

Please note that your financial advisor may be a related party to the co-naming partner and/or BCI. It is your financial advisor's responsibility to disclose all fees he/she receives from any related party. The portfolio's TER includes all fees paid by portfolio to BCI, the trustees, the auditors, banks, the co-naming partner, underlying portfolios, and any other investment consultants/managers as well as distribution fees and LISP rebates, if applicable. The portfolio's performance numbers are calculated net of the TER expenses. The investment manager earns a portion of the service charge and performance fees where applicable. In some instances portfolios invest in other portfolios which form part of the BCI Scheme. These investments will be detailed in this document, as applicable.

## **Investment Manager**

4D Wealth Management (Pty) Ltd is an authorised Financial Service Provider FSP 40794.

- 🕂 Additional information, including application forms, annual or quarterly reports can be obtained from BCI, free of charge or can be accessed on our website www.bcis.co.za.
- + Valuation takes place daily and prices can be viewed on our website (www.bcis.co.za) or in the daily newspaper.
- + Actual annual performance figures are available to existing investors on request.
- 4 Upon request the Manager will provide the investor with portfolio quarterly investment holdings reports.

## **Management Company Information**

Boutique Collective Investments (RF) (Pty) Limited Catnia Building, Bella Rosa Village, Bella Rosa Street,

Bellville, 7530

Tel: +27 (0)21 007 1500/1/2

+ Email: clientservices@bcis.co.za + www.bcis.co.za

## **Custodian / Trustee Information**

The Standard Bank of South Africa Limited Tel: 021 441 4100



## DISCLAIMER

Boutique Collective Investments (RF) (Pty) Ltd ("BCI") is a registered Manager of the Boutique Collective Investments Scheme, approved in terms of the Collective Investments Control Act, No 45 of 2002 and is a full member of ASISA. Collective Investment Schemes in securities are generally medium to long term investments. The value of participatory interests may go up or down and past performance is not necessarily an indication of future performance. BCI does not guarantee the capital or the return of a portfolio. Collective Investments are traded at ruling prices and can engage in borrowing and scrip lending. A schedule of fees, charges and maximum commissions is available on request. BCI reserves the right to close the portfolio to new investors and reopen certain portfolios from time to time in order to manage them more efficiently. Additional information, including application forms, annual or quarterly reports can be obtained from BCI, free of charge. Performance figures quoted for the portfolio are from Morningstar, as at the date of this minimum disclosure document for a lump sum investment, using NAV-NAV with income reinvested and do not take any upfront manager's charge into account. Income distributions are declared on the ex-dividend date. Actual investment performance will differ based on the initial fees charge applicable, the actual investment date, the date of reinvestment and dividend withholding tax. BCI retains full legal responsibility for the third party named portfolio. Although reasonable steps have been taken to ensure the validity and accuracy of the information in this document, BCI does not accept any responsibility for any claim, damages, loss or expense, however it arises, out of or in connection with the information in this document, whether by a client, investor or intermediary. This document should not be seen as an offer to purchase any specific product and is not to be construed as advice or guidance in any form whatsoever. Investors are encouraged to obtain independent professi