

4D BCI CAUTIOUS FUND OF FUNDS

MANAGED BY: 4D WEALTH MANAGEMENT - AUTHORISED FSP 40794

MINIMUM DISCLOSURE DOCUMENT

29 FEBRUARY 2016

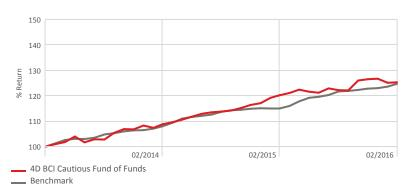
-I- INVESTMENT OBJECTIVE

The primary investment objective of the portfolio is to provide the investor with a high level of income while preserving capital in real terms.

--- INVESTMENT UNIVERSE

The 4D BCI Cautious Fund of Funds is a cautious managed fund of funds portfolio. The primary investment objective of the portfolio is to provide the investor with a high level of income while preserving capital in real terms. The composition of the portfolio shall reflect the investment structure of a retirement fund with a cautious risk profile and will comply with prudential guidelines.

- PORTFOLIO PERFORMANCE



Cumulative (%)	1 Year	3 Years	5 Years	10 Years	Since Inception
Fund	4.26	25.35	-	-	46.43
Benchmark	8.44	24.75	-	-	37.84
Annualised (%)					
Fund	4.26	7.82	-	-	8.97
Benchmark	8.44	7.65	-	-	7.49

* Inception date: 23 Sep 2011

Actual highest and lowest annual figures since inception

High	12.03
Low	8.17

MONTHLY RETURNS

	JAN	FEB	MAR	APR	MAY	JUN	JUL	AUG	SEP	OCT	NOV	DEC	YEAR
2016	-1.3	0.2	-	-	-	-	-	-		-	-	-	-
2015	1.8	0.9	0.7	1.1	-0.7	-0.3	1.4	-0.5	-0.1	3.2	0.3	0.2	8.2
2014	-0.8	1.3	0.7	0.9	1.1	1.0	0.5	0.3	0.3	0.9	1.0	0.7	8.2
2013	2.4	-0.2	1.0	0.7	2.2	-2.2	1.1	0.0	2.5	1.5	-0.2	1.4	10.6
2012	1.1	0.6	0.5	1.1	0.0	0.5	1.6	1.5	0.7	1.9	1.3	0.7	12.0
2011	-	-	-	-	-	-	-	-		1.6	0.4	0.1	-

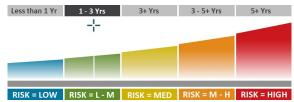
FUND INFORMATION

Portfolio Manager:	4D Wealth Management		
Launch date:	23 Sep 2011		
Portfolio Value:	R 102 793 945		
NAV Price (Fund Inception):	100		
NAV Price as at month end:	130.82		
JSE Code:	MDCU		
ISIN Number:	ZAE000159596		
ASISA Category:	SA - Multi Asset - Low Equity		
Benchmark:	CPI + 2% p.a.		
Minimum lump sum:	R 10 000		
Minimum monthly Investment:	R 1 000		
Valuation:	Daily		
Valuation time:	08:00 (T+1)		
Transaction time:	14:00		
Date of Income Declaration:	28 Feb/31 May/31 Aug/30 Nov		
Date of Income Payment:	2nd day of Mar/Jun/Sep/Dec		
Income Distribution (cpu)			
2016 Income Distribution:	0.93 cpu		
2015 Income Distribution:	3.09 cpu		

FEE STRUCTURE

Annual Service Fee:	(A) 1.14% - (S1) 1.14 (Inc. VAT)
Advisory Fee (Max):	3.42% (Inc. VAT)
Annual Advice Fee:	0 - 1.14% (if applicable)
Initial Fee:	0.00% (Inc. VAT)
Performance Fee:	None
*Total Expense Ratio (TER):	2.36% (Inc. VAT)
Performance fees incl in TER:	0.00% (Inc. VAT)
Portfolio Transaction Cost:	0.11% (Inc. VAT)
Total Investment Charge:	2.47% (Inc.VAT)

RISK PROFILE



Low | Low - Medium

 Generally low risk portfolios have minimal equity exposure or no equity exposure, resulting in far less volatility than a more aggressive mandated portfolio and in turn the probability of capital loss (permanent/temporary) is less likely.

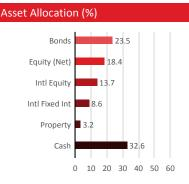
is less likely.However, expected potential long term investment returns could be lower over the medium to long term.



4D BCI CAUTIOUS FUND OF FUNDS | 1 of 2 DATE OF ISSUE: 15 MARCH 2016



PORTFOLIO HOLDINGS



Top Holdings (%)	
NEDGROUP INV STA FD CL A2	16.7
ALLAN GRAY STABLE CLASS C	16.4
REZCO STABLE FUND CL C	16.3
PRESCIENT INC PROVIDER A2	11.5
CORO STRAT INC FUND CL B4	11.5
STANLIB INCOME FUND-R	7.1
INVESTEC EQUITY FND CLS R	3.3
BCI SA EQUITY FUND C	3.2
ANCHOR BCI EQUITY FUND B	3.1
4D BCI FLEXIBLE FUND A	3.0
	NEDGROUP INV STA FD CL A2 ALLAN GRAY STABLE CLASS C REZCO STABLE FUND CL C PRESCIENT INC PROVIDER A2 CORO STRAT INC FUND CL B4 STANLIB INCOME FUND-R INVESTEC EQUITY FND CLS R BCI SA EQUITY FUND C ANCHOR BCI EQUITY FUND B

INFORMATION AND DISCLOSURES

*TER and Transaction Cost (Including VAT)

Please note: A higher TER ratio does not necessarily imply a poor return, nor does a low TER imply a good return. The current TER cannot be regarded as an indication of future TER's. Transaction Costs are a necessary cost in administering the Fund and impacts Fund returns. It should not be considered in isolation as returns may be impacted by many other factors over time including market returns, the type of Fund, the investment decisions of the investment manager and the TER.

The TER and Transaction cost is calculated for the 3 year period / since inception (annualised) ending 31 December 2015.

Fund

Class	*Total Expense Ratio (TER):	TransactionalCost	Total Investment Charge:	
	2.36%	0.11%	2.47%	
	Of the value of the Fund was incurred as expenses relating to the administration of the Fund.	Of the value of the Fund was incurred as costs relating to the buying and selling of the assets underlying the Fund.	Of the value of the Fund was incurred as costs relating to the investment of the Fund.	

FAIS CONFLICT OF INTEREST DISCLOSURE

Please note that your financial advisor may be a related party to the co-naming partner and/or BCI. It is your financial advisor's responsibility to disclose all fees he/she receives from any related party. The portfolio's TER includes all fees paid by portfolio to BCI, the trustees, the auditors, banks, the co-naming partner, underlying portfolios, and any other investment consultants/managers as well as distribution fees and LISP rebates, if applicable. The portfolio's performance numbers are calculated net of the TER expenses. The investment manager earns a portion of the service charge and performance fees where applicable. In some instances portfolios invest in other portfolios which form part of the BCI Scheme. These investments will be detailed in this document, as applicable.

Investment Manager

4D Wealth Management (Pty) Ltd is an authorised Financial Service Provider FSP 40794.

- + Additional information, including application forms, annual or quarterly reports can be obtained from BCI, free of charge or can be accessed on our website www.bcis.co.za.
- + Valuation takes place daily and prices can be viewed on our website (www.bcis.co.za) or in the daily newspaper.
- + Actual annual performance figures are available to existing investors on request.
- -- Upon request the Manager will provide the investor with portfolio quarterly investment holdings reports.

Management Company Information

Custodian / Trustee Information

Tel: 021 441 4100

The Standard Bank of South African Limited

Boutique Collective Investments (RF) (Ptv) Limited Catnia Building, Bella Rosa Village, Bella Rosa Street, Bellville, 7530 Tel: 021 007 1500/1/2 021 914 1880 + Fax: 086 502 5319

+ Email: clientservices@bcis co za + www bcis co za



DISCLAIMER

Boutique Collective Investments (RF) (Pty) Ltd ("BCI") is a registered Manager of the Boutique Collective Investments Scheme, approved in terms of the Collective Investments Schemes Control Act, No 45 of 2002 and is a full member of the Association for Savings and Investment SA. Collective Investment Schemes in securities are generally medium to long term investments. The value of participatory interests may go up or down and past performance is not necessarily an indication of future performance. The Manager does not guarantee the capital or the return of a portfolio. Collective Investments are traded at ruling prices and can engage in borrowing and scrip lending. A schedule of fees, charges and maximum commissions is available on request. BCI reserves the right to close and reopen certain portfolios from time to time in order to manage them more efficiently. Additional information, including application forms, annual or quarterly reports can be obtained from BCI, free of charge. Performance fees are calculated and accrued on a daily basis based upon the daily outperformance, in excess of the benchmark, multiplied by the share rate and paid over to the manager monthly. Performance figures quoted are from Morningstar, as at the date of this minimum disclosure document for a lump sum investment, using NAV-NAV with income reinvested and do not take any upfront manager's charge into account. Income distributions are declared on the ex-dividend date. Actual investment performance will differ based on the initial fees charge applicable, the actual investment date, the date of reinvestment and dividend withholding tax. Investments in foreign securities may include additional risks such as potential constraints on liquidity and repatriation of funds, macroeconomic risk, political risk, foreign exchange risk, tax risk, settlement risk as well as potential limitations on the availability of market information. Boutique Collective Investments (RF) Pty Ltd retains full legal responsibility for the third party named portfolio. Although reasonable steps have been taken to ensure the validity and accuracy of the information in this document, BCI does not accept any responsibility for any claim, damages, loss or expense, however it arises, out of or in connection with the information in this document, whether by a client, investor or intermediary. This document should not be seen as an offer to purchase any specific product and is not to be construed as advice or guidance in any form whatsoever. Investors are encouraged to obtain independent professional investment and taxation advice before investing with or in any of BCI/the Manager's products. A fund of funds is a portfolio that invests in portfolios of collective investment schemes that levy their own charges, which could result in a higher fee structure.