



MINIMUM DISCLOSURE DOCUMENT

4D BCI AGGRESSIVE FLEXIBLE FUND OF FUNDS (A)

31 JULY 2021

MANAGED BY: 4D WEALTH MANAGEMENT - AUTHORISED FSP 40794

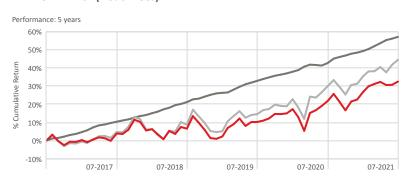
INVESTMENT OBJECTIVE

The investment objective of the portfolio is to maximise long term total returns at reduced risk levels compared to equity only portfolios.

INVESTMENT POLICY

An aggressively managed flexible fund of funds portfolio aiming to maximise long term total returns at reduced risk levels compared to equity only portfolios. Consisting, apart from assets in liquid form, solely of participatory interests and other forms of participation of local and global collective investment schemes, where schemes are operated outside South Africa, inclusion is subject to a regulatory environment that provides investor protection at least equal to that in South Africa. The underlying portfolios may invest in, amongst others, equity securities, property securities, nonequity securities, money market instruments, preference shares, bonds and other interest bearing instruments and securities.

PERFORMANCE (Net of Fees)



4D BCI Aggressive Flexible Fund of Funds (A)

ASISA Category Average

— Fund Benchmark					
Cumulative (%)	1 Year	3 Years	5 Years	10 Years	Since Inception
Fund	8.76	24.26	32.49	-	26.88
Fund Benchmark	10.12	29.66	57.11	-	70.07
ASISA Category Average	11.20	32.85	44.55	-	46.41
Annualised (%)					
Fund	8.76	7.51	5.79	-	4.30
Fund Benchmark	10.12	9.04	9.46	-	9.84
ASISA Category Average	11.20	9.93	7.65	-	6.97

Inception date: 05 Jul 2012

Fund lost performance history due to Classification change on 03 December 2015. Annualised return is the weighted average compound growth rate over the period measured.

Risk Statistics

Fund	1 Year	3 Years
Standard deviation	8.82%	11.15%
Maximum drawdown	-7.16%	-11.01%

Highest and Lowest

Calendar ye	ear performance since inception
High	13.82%
Low	-4.67%

MONTHLY RETURNS

	JAN	FEB	MAR	APR	MAY	JUN	JUL	AUG	SEP	OCT	NOV	DEC	YTD
2021	3.5	2.4	1.0	0.8	-1.2	0.0	1.4	-	-	-	-	-	8.07
2020	2.1	-3.7	-6.7	9.2	1.4	2.0	2.3	3.2	-3.4	-3.9	4.1	0.9	6.64
2019	1.3	4.6	2.0	2.8	-3.6	1.9	0.1	0.6	1.1	2.3	-0.1	0.3	13.82
2018	0.7	-2.5	-2.7	4.4	-1.5	3.6	-0.8	6.4	-3.1	-3.7	-4.2	-0.4	-4.32
2017	1.0	-1.1	1.4	1.2	-0.4	-1.4	4.0	-0.2	2.2	5.2	-1.1	-4.3	6.34
2016	-4.7	-0.2	1.2	-1.2	7.0	-5.8	0.2	3.2	-3.3	-2.3	1.9	-0.1	-4.67

FUND INFORMATION

Portfolio Manager: 4D Wealth Management

05 Jul 2012 Launch date: Portfolio Value: R 66 604 423 NAV Price (Fund Inception): 100 cents NAV Price as at month end: 184.87 cents ISE Code: MDAF ISIN Number: ZAE000159612

ASISA Category: Worldwide Multi Asset Flexible

Fund Benchmark: CPI + 5% p.a. Minimum Investment Amount: None

#Monthly Fixed Admin Fee: R15 excl. VAT on all direct

investor accounts with balances of less than R100 000

Valuation: Valuation time: 08:00 (T+1)

14:00 Transaction time: Regulation 28: No

FEE STRUCTURE

Annual Service Fee: (A) 1.15% - (S1) 1.15% (Incl. VAT)

Initial Advisory Fee (Max): 3.45% (Incl. VAT) Annual Advice Fee: 0 - 1.15% (if applicable) Initial Fee: 0.00% (Incl. VAT)

Performance Fee:

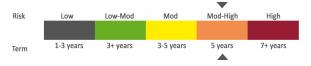
* Total Expense Ratio (TER): Mar 21: 2.49% (PY: 2.27%) Mar 21: 0.00% (PY: 0.00%) Performance fees incl in TER: Mar 21: 0.18% (PY: 0.13%) **Portfolio Transaction Cost:** Mar 21: 2.67% (PY: 2.40%) **Total Investment Charge:** All percentages include VAT

Income Distribution (cpu)

Aug-20	Sep-20	Oct-20	Nov-20	Dec-20	Jan-21
-	-	-	-	0.17	-
Feb-21	Mar-21	Apr-21	May-21	Jun-21	Jul-21
-	-	-	-	0.00	-

Date of Income Declaration: 30 June/31 December Date of Income Payment: 2nd working day of Jul/Jan

RISK PROFILE



Moderate - High Risk

- This portfolio holds more equity exposure than a medium risk portfolio but less than a high-risk portfolio. In turn the expected volatility is higher than a medium risk portfolio, but less than a high-risk portfolio. The probability of losses is higher than that of a medium risk portfolio, but less than a high-risk portfolio and the expected potential long term investment returns could therefore be higher than a medium risk portfolio. portfolio.
- where the asset allocation contained in this MDD reflects offshore exposure, the portfolio is exposed to currency risks.

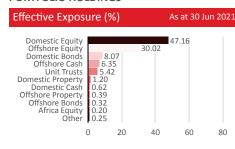
 The portfolio is exposed to equity as well as default and interest rate
- Therefore, it is suitable for medium to long term investment horizons.

4D BCI AGGRESSIVE FLEXIBLE FUND OF FUNDS (A)

MINIMUM DISCLOSURE DOCUMENT | 31 JULY 2021



PORTFOLIO HOLDINGS



Top Holdings (%)	As at 30 Jun 2021
Nedgroup Inv Bravata Ww Flex C	12.6
Sygnia Skeleton Worldwide Flexible	A 12.6
Ninety One Worldwide Flexible E	12.5
Coronation Market Plus P	12.5
36ONE BCI Equity D	11.2
4D BCI Flexible A	11.1
Fairtree Equity Prescient B4	10.8
Coronation Global Opp Eq [ZAR] FF	P 8.4
Allan Gray - Orbis Global Equity FF	8.2

Derivative exposure included above (look-through on underlying funds included) 1.26%

INFORMATION AND DISCLOSURES

Rick

Certain investments - including those involving futures, options, equity swaps, and other derivatives may give rise to substantial risk and might not be suitable for all investors. Where foreign securities are included in the portfolio there may be additional risks such as potential constraints on liquidity and repatriation of funds, macroeconomic risk, political risk, foreign exchange risk, tax risk, settlement risk as well as potential limitations on the availability of market information.

* Total Expense Ratio (TER)

Please note: A higher TER ratio does not necessarily imply a poor return, nor does a low TER imply a good return. The current TER cannot be regarded as an indication of future TER's. Transaction Costs are a necessary cost in administering the Fund and impacts Fund returns. It should not be considered in isolation as returns may be impacted by many other factors over time including market returns, the type of Fund, the investment decisions of the investment manager and the TER. The prior year ("PY") TER and Transaction cost calculations are based upon the portfolio's direct costs for the financial year ended 30 June 2020, whilst the underlying portfolios' ratio and cost calculations are based upon their most recent published figures, being 31 March 2021.

Effective Annual Cost:

Boutique Collective Investments adopted the ASISA Standard on Effective Annual Cost ("EAC"). The EAC measure allows you to compare charges on your investments as well as their impact on your investment returns prior to investing. For further information regarding the ASISA Standard on Effective Annual Cost and access to the EAC calculator please visit our website at www bris co. 22

#Monthly Fixed Admin Fee: R15 excl. VAT which will apply to all direct investor accounts with balances of less than R100 000 at month end, unless an investor transacts online, in which case no such fee will be levied.

Total Investment Charges

* Total Expense Ratio (TER)	Transactional Cost (TC)	Total Investment Charge (TER & TC)
2.49%	0.18%	2.67%
Of the value of the Fund was incurred as expenses relating to the administration of the Fund.	Of the value of the Fund was incurred as costs relating to the buying and selling of the assets underlying the Fund.	Of the value of the Fund was incurred as costs relating to the investment of the Fund.

FAIS Conflict of Interest Disclosure

Please note that your financial advisor may be a related party to the co-naming partner and/or BCI. It is your financial advisor's responsibility to disclose all fees he/she receives from any related party. The portfolio's TER includes all fees paid by portfolio to BCI, the trustees, the auditors, banks, the co-naming partner, underlying portfolios, and any other investment consultants/managers as well as distribution fees and LISP rebates, if applicable. The portfolio's performance numbers are calculated net of the TER expenses. The investment manager earns a portion of the service charge and performance fees where applicable. In some instances portfolios invest in other portfolios which form part of the BCI Scheme. These investments will be detailed in this document, as applicable.

Investment Manage

4D Wealth Management (Pty) Ltd is an authorised Financial Service Provider FSP 40794.

- + Additional information, including application forms, annual or quarterly reports can be obtained from BCI, free of charge or can be accessed on our website www.bcis.co.za.
- 🕂 Valuation takes place daily and prices can be viewed on our website (www.bcis.co.za) or in the daily newspaper.
- -- Actual annual performance figures are available to existing investors on request.
- + Upon request the Manager will provide the investor with portfolio quarterly investment holdings reports.

Management Company Information

Boutique Collective Investments (RF) (Pty) Limited Catnia Building, Bella Rosa Village, Bella Rosa Street, Bellville, 7530 Tel: +27 (0)21 007 1500/1/2

+27 (0)21 914 1880 + Fax: 086 502 5319 + Email: clientservices@bcis.co.za + www.bcis.co.za

Custodian / Trustee Information

The Standard Bank of South Africa Limited Tel: 021 441 4100



DISCLAIMER

Boutique Collective Investments (RF) (Pty) Ltd ("BCI") is a registered Manager of the Boutique Collective Investments Scheme, approved in terms of the Collective Investments Schemes Control Act, No 45 of 2002 and is a full member of ASISA. Collective Investment Schemes in securities are generally medium to long term investments. The value of participatory interests may go up or down and past performance is not necessarily an indication of future performance. BCI does not guarantee the capital or the return of a portfolio. Collective Investments are traded at ruling prices and can engage in borrowing and scrip lending. A schedule of fees, charges and maximum commissions is available on request. BCI reserves the right to close the portfolio to new investors and reopen certain portfolios from time to time in order to manage them more efficiently. Additional information, including application forms, annual or quarterly reports can be obtained from BCI, free of charge. Performance figures quoted for the portfolio are from Morningstar, as at the date of this minimum disclosure document for a lump sum investment, using NAV-NAV with income reinvested and do not take any upfront manager's charge into account. Income distributions are declared on the ex-dividend date. Actual investment performance will differ based on the initial fees charge applicable, the actual investment date, the date of reinvestment and dividend withholding tax. BCI retains full legal responsibility for the third party named portfolio. Although reasonable steps have been taken to ensure the validity and accuracy of the information in this document, BCI does not accept any responsibility for any claim, damages, loss or expense, however it arises, out of or in connection with the information in this document, whether by a client, investor or intermediary. This document should not be seen as an offer to purchase any specific product and is not to be construed as advice or guidance in any form whatsoever. Investors are encouraged to obtain independent