

### **4D BCI AGGRESSIVE FLEXIBLE FUND OF FUNDS**

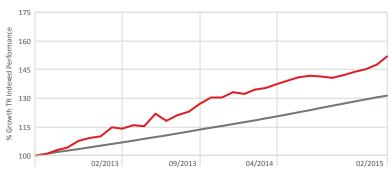
MANAGED BY: 4D WEALTH MANAGEMENT - AUTHORISED FSP 40794

**28 FEBRUARY 2015** 

## INVESTMENT STRATEGY

An aggressively managed flexible fund of funds portfolio aiming to maximise long term total returns at reduced risk levels compared to equity only portfolios. Consisting, apart from assets in liquid form, solely of participatory interests and other forms of participation of local and global collective investment schemes, where schemes are operated outside South Africa, inclusion is subject to a regulatory environment that provides investor protection at least equal to that in South Africa. The portfolio will mainly invest in amongst others equity, property and non-equity securities, bonds, preference shares and money market instruments based portfolios.


## PORTFOLIO PERFORMANCE



4D BCI Aggressive Flexible Fund of FundsBenchmark

	Cumulative (%)		Annualised (%)	
	Fund	Benchmark	Fund	Benchmark
6 Month	7.45	5.14		
1 Year	12.91	10.96	12.91	10.96
3 Year	-	-	-	-
5 Year	-	-	-	-
Since Inception	51.79	31.29	17.03	10.80

# PORTFOLIO HOLDINGS



Top Holdings (%)	
PSG FLEXIBLE FUND	16.6
CORO MKT PLUS FD B3	16.3
BCI SA EQUITY FUND C	12.7
FOORD EQUITY FUND B1	12.5
COR OPT GROWTH FND CL B3	6.7
4D BCI FLEXIBLE FUND A	6.7
REITWAY BCI GLB PROP FD B	6.4
CORO STRAT INC FUND CL B4	2.7
ALLAN GRAY MONEY MARKET	1.6
CASH - PRINCIPAL OEICS - 4D BCI AF FOR	0.8

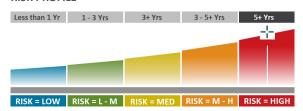
#### **FUND INFORMATION**

Portfolio Manager:	4D Wealth Management
Launch date:	05 Jul 2012
Original buying price:	100.00
Portfolio Value:	R 52 453 972
NAV Price as at month end:	149.46
JSE Code:	MDAF
ISIN Number:	ZAE000159612
ASISA Category:	SA - Multi Asset - Flexible
Benchmark:	CPI + 5% p.a. over a rolling 24 month period
2014 Income Distribution:	0.84 cpu
Date of Income Declaration:	28 February / 31 August
Date of Income Payment:	2nd working day of Mar/Sep
Valuation time:	08:00 (T+1)
Transaction time:	14:00
Minimum lump sum:	R 10 000
Minimum monthly Investment:	R 500

#### **FEE STRUCTURE**

Advisory Fee (Max):	3.42 % (Inc. VAT)	
Annual Service Fee:	(A) 1.14% - (S1) 1.14 (Inc. VAT)	
Performance Fee:	None	
Total Expense Ratio (TER):	3.16%	
Performance fees included in TER:	0.00% (Inc. VAT)	
VAT Included in TER:	0.39%	

#### RISK PROFILE



### **FAIS CONFLICT OF INTEREST DISCLOSURE**

Please note that in most cases where the FSP is a related party to Co-partner and/or Boutique Collective Investments (RF) (Pty), Ltd, Co-partner and/or the distributor earns additional fees apart from the FSP's client advisory fees. It is the FSP's responsibility to disclose additional fees to you as the client. Such fees are included in the Total Expense Ratio (TER) and paid out of the portfolio's service charge. Performance numbers are calculated net of all portfolio expenses and costs.



# --- DISCLAIMER

Custodian: Standard Executors & Trustees: Tel (021) 441-4100. Boutique Collective Investments (RF) (Pty) Limited, Unit AC13, Ground Floor, Acorn House, c/o Old Oak and Durban Road, Bellville, 7530. Tel: 021 007 1500/1/2, Fax: 086 502 5319, Email: clientservices@bcis.co.za, www.bcis.co.za. Registration No 2003/024082/07. Collective Investment Schemes (CIS) in securities are generally medium to long term investments. The value of participatory interests may go down as well as up and past performance is not necessarily a guide to the future. All CIS are traded at ruling prices and can engage in borrowing and scrip lending. A schedule of fees and charges and maximum commissions is available on request. Commission may be paid and if so, would be included in the overall costs. A fund of fund portfolio is a portfolio that invests in portfolios of collective investment schemes, which levy their own charges, which could result in a higher fee structure for these portfolios. Forward pricing is used. Fluctuations or movements in exchange rates may cause the value of underlying international investments to go up or down. Boutique Collective Investments (RF) (Pty) Limited reserves the right to close and reopen certain portfolios from time to time in order to manage them more efficiently. The Fund may borrow up to 10% of the market value of the portfolio to bridge insufficient liquidity. Different classes of participatory interests apply to certain portfolios, which are subject to different fees and charges. Performance figures quoted are from Morningstar, as at the date of this factsheet for a lump sum investment, using NAV-NAV prices with income distributions reinvested. Service charges and investment manager charges are calculated and accrued on the daily market value of the investment and paid out monthly. Boutique Collective Investments (RF) (Pty) Limited is the Manager of the Boutique Collective Investments Scheme, and a full member of the Association for Savings and Investments A. Although reasonable steps have been t