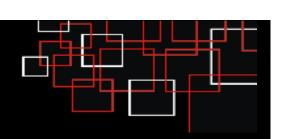


## 4D FLEXIBLE PORTFOLIO 30 November 2012

4D Wealth Management is a licensed Financial Services Provider License Number: 40794



## PORTFOLIO OBJECTIVE

The Portfolio aims to maximise total return for investors by way of a flexible portfolio actively investing across different asset classes. Returns are targeted to be in excess of the composite of 50% FTSE JSE ALSI J203T and 50% SteFl calculated over a 2 year rolling period.

## INVESTMENT STRATEGY

The portfolio may invest in global and local equity securities, government -, corporate- and inflation linked bonds, debentures, non-equity securities, property shares, property related securities, preference shares, money market instruments and assets in liquid form. The portfolio may also invest in participatory interests and other forms of participation in portfolios of collective investment schemes or other similar schemes operated in territories with a regulatory environment which is to the satisfaction of the of the manager and trustee of a sufficient standard to provide investor protection at least equivalent to that in South Africa and which is consistent with the portfolio's primary objective. The Manager may make active use of derivatives to reduce the risk that a general decline in the value of equity, property and bond markets may have on the value of the portfolio. The manager shall have the maximum flexibility to vary assets between the various markets, asset classes and countries to reflect the changing economic and market conditions.

The portfolio will not be compliant with Regulation 28 of the Pension Funds Act.

## ABOUT THE PORTFOLIO

Investment Manager: 4D Wealth Management

Portfolio Manager: Dean Prigge

Email: coetzeereon@4d.co.za

Telephone: 012 991 9600

Website: www.4d.co.za

Inception Date: 05-Mar-12

Currency: SA Rands

Category: Domestic - AA

Flexible Equity
High Risk

Benchmark: 50% ALSI J203T and

Risk:

and 50% SteFI over a

2 year rolling period

Management Fee: 0.8% (excl. VAT)

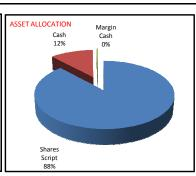
Performance Fee: 15% above Benchmark
Subject to highwatermark

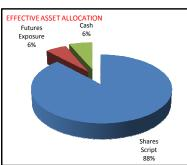
Portfolio Structure: CIS Fund

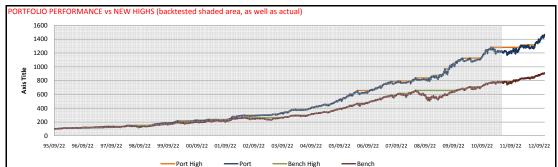
Regulation 28: Not Compliant

Latest TER: 0.78%

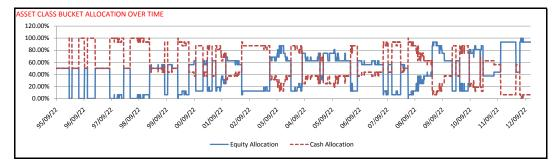
Top 10 Share Holdings Billiton 11.67% Sabmiller 9.20% CFR 6.95% 6.88% Anglo MTN Group 5.52% 4.76% Sasol 4.41% Naspers N Stanbank 3.33% FirstRand 2.35% OldMutual 2.32% % of Total Portfolio 57.39%







MONTHLY PERFORMANCES - Actual Performance (private funds in grey and CIS in bold)															
Inception: 1 Apr 2010		JAN	FEB	MAR	APR	MAY	JUN	JUL	AUG	SEP	OCT	NOV	DEC	TOTAL	Benchmark
Year to date	2010	-	-	-	-	-	-	-	-	-	-	-0.67%	5.71%	5.00%	3.34%
	2011	-1.36%	0.05%	-1.77%	1.03%	-0.11%	-0.67%	-0.70%	0.24%	-1.49%	3.65%	1.42%	-3.06%	-2.92%	4.54%
performances	2012	5.58%	1.32%	-2.18%	2.19%	-3.44%	0.39%	2.69%	2.16%	1.55%	5.22%	1.79%		18.27%	13.75%



Risk Analysis		
	4D Flexible	Benchmark
Negative Periods	52	72
Periods	206	206
% Positive Periods	74.76%	65.05%
Minimum Period	-5.99%	-15.00%
Maximum Period	9.19%	7.75%
Average Period	1.34%	1.12%
Periods < -3%	10	14
Total Return	1367.93%	809.89%
Ave Annual Return	16.90%	13.69%
Annual Stdev	8.59%	9.99%
R/R Ratio	1.97	1.37

Past performance is not necessarily an indication of future performance. The value of the portfolio may increase as well as decrease.

Performance figures quoted are representative of the change in the NAV of the portfolio. Performances are net of asset management fees but gross of financial advisor fees or administrative platform fees. 4D Wealth Management portfolios are valued daily at 5pm. The manager reserves the right to close the portfolio in order to manage it more efficiently in accordance with its mandate.

4D Wealth Management is an Authorized Financial Services Provider (40794). This publication is for information purposes only.

It is not to be seen as an offer to purchase any product and is not to be construed as financial, tax, legal, investment or other advice nor guidance in any form whatsoever.

4D Wealth Management shall not be responsible for and therefore disclaims any liability for any loss, damage (whether direct or consequential) or expense of any nature whatsoever which may be suffered as a result of or which may be attributable, directly or indirectly, to the use of or reliance upon this publication.

No liability is accepted for any decisions taken by a client based on any information without consulting a financial adviser and/or to have a financial needs analysis done by a qualified person. It is strongly recommended that the reader consults a financial adviser before taking any investment decision.