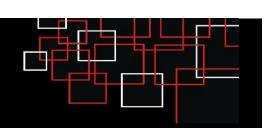


4D MET FLEXIBLE FUND 30 June 2014

4D Wealth Management is a licensed Financial Services Provider License Number: 40794



PORTFOLIO OBJECTIVE

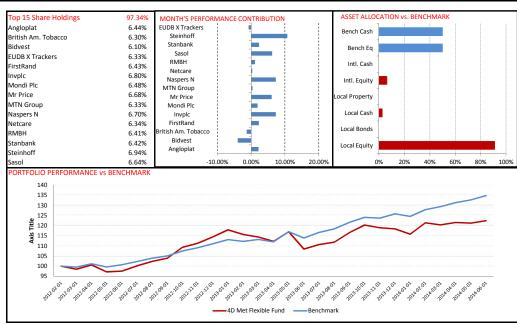
The 4D MET Flexible Fund aims to maximise total return for investors by way of a flexible portfolio actively investing across different asset classes. Returns are targeted to be in excess of the composite of 50% FTSE JSE ALSI J203T and 50% SteFl calculated over a 2 year rolling period.

INVESTMENT STRATEGY

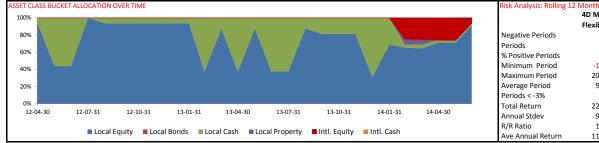
The Fund may invest in global and local equity securities, government -, corporate- and inflation linked bonds, debentures, non-equity securities, property shares, property related securities, preference shares, money market instruments and assets in liquid form. The Fund may also invest in participatory interests and other forms of participation in portfolios of collective investment schemes or other similar schemes operated in territories with a regulatory environment which is to the satisfaction of the of the manager and trustee of a sufficient standard to provide investor protection at least equivalent to that in South Africa and which is consistent with the portfolio's primary objective. The Manager may make active use of derivatives to reduce the risk that a general decline in the value of equity, property and bond markets may have on the value of the portfolio. The manager shall have the maximum flexibility to vary assets between the various markets, asset classes and countries to reflect the changing economic and market conditions.

The portfolio will not be compliant with Regulation 28 of the Pension Funds Act.

BOUT THE PORTFOLIO Investment Manager: 4D Wealth Managemen Portfolio Manager: Dean Prigge Email: coetzeereon@4d.co.za 012 991 9600 Telephone: Website: www.4dwealth.co.za Inception Date: 01-Mar-12 Distribution Dates: Declare: 30 Jun & 31-Dec Pav: 2nd working day of next month Distribution 2012: 2.33 cpu Distribution 2013: 2.15 cpu Valuation Time: 15h00 Transaction Time 13h00 SA Multi Asset -Category: Flexible Moderate / High Risk Risk: Benchmark: 50% FTSE JSE ALSI J203T & 50% SteFl over 2 year rolling period fanagement Fee: 0.91% (incl. VAT) Management Fee: ee Classes Class A 3.42% (Incl. VAT) Max Commission Capital Preservation : Rolling 24 months Period: Current Fund Size: 65,214,482.92 Regulation 28: Non - Compliant



| MONTHLY PERFORMAN | NCES | | | | | | | | | | | | | |
|-----------------------|-----------------------|--------|--------|--------|--------|--------|--------|-------|-------|-------|-------|--------|--------|--------|
| Inception: 1 Mar 2012 | | JAN | FEB | MAR | APR | MAY | JUN | JUL | AUG | SEP | OCT | NOV | DEC | TOTAL |
| | 4D MET Flexible: 2012 | | | -1.50% | 2.19% | -3.44% | 0.39% | 2.69% | 2.16% | 1.55% | 5.22% | 1.79% | 2.84% | 14.50% |
| | 50% J203T & 50% SteFi | | | -0.47% | 1.64% | -1.56% | 1.15% | 1.59% | 1.60% | 1.04% | 2.33% | 1.53% | 1.79% | 11.10% |
| Year to date | 4D MET Flexible: 2013 | 3.00% | -1.93% | -1.06% | -1.91% | 4.22% | -7.25% | 1.99% | 1.10% | 4.20% | 3.21% | -1.14% | -0.45% | 3.43% |
| performances | 50% J203T & 50% SteFi | 1.83% | -0.75% | 0.81% | -1.04% | 4.47% | -2.66% | 2.43% | 1.50% | 2.75% | 2.02% | -0.33% | 1.71% | 13.27% |
| | 4D MET Flexible: 2014 | -2.18% | 4.80% | -0.80% | 0.98% | -0.28% | 0.99% | | | | | | | 3.41% |
| | 50% J203T & 50% SteFi | -0.96% | 2.65% | 1.15% | 1.55% | 1.03% | 1.62% | | | | | | | 7.21% |



| Risk Analysis: Rolling 12 Month Data | | | | | | | |
|--------------------------------------|----------|-----------|---------|--|--|--|--|
| | 4D MET | Benchmark | Alpha | | | | |
| | Flexible | | | | | | |
| Negative Periods | 1 | - | 13 | | | | |
| Periods | 17 | 17 | 17 | | | | |
| % Positive Periods | 94% | 100% | 24% | | | | |
| Minimum Period | -1.77% | 10.17% | -11.94% | | | | |
| Maximum Period | 20.35% | 18.44% | 3.38% | | | | |
| Average Period | 9.43% | 14.16% | -4.73% | | | | |
| Periods < -3% | - | - | 12 | | | | |
| Total Return | 22.46% | 34.91% | | | | | |
| Annual Stdev | 9.62% | 5.24% | | | | | |
| R/R Ratio | 1.154 | 3.217 | | | | | |
| Ave Annual Return | 11.11% | 16.85% | | | | | |

CONTACT DETAILS

Latest TER:

4D Wealth Management

4D House, Block 2, 1st Floor, The Boardwalk Lakeside

107 Haymeadow Crescent, Faerie Glen, 0043

Tel. 012 991 6900 | Fax. 086 537 8555 t|| www.4d.co.za





DISCLOSURE

CONTACT DETAILS
4D Wealth Management
4D House, Block 2, 1st Floor, The Boardwalk Lakeside
107 Haymeadow Crescent, Faerie Glen, 0043
Tel. 012 991 6900 | Fax. 086 537 8555 t| | www.4d.co.za

BANKING DETAILS FIRST NATIONAL BANK

Account holder: Met Collective Investments Ltd-METCI Client Deposit Trust

Account number: 623 614 33784
Branch code: 253-145

Branch Name: Global Transactional Banking

FAIS CONFLICT OF INTEREST DISCLOSURE

Please note that in most cases where the FSP is a related party to 4D Wealth Management and/or Metropolitan Collective Investments (RF) (Pty) Ltd, 4D Wealth Management and/or the distributor earns additional fees apart from the FSP's client advisory fees. It is the FSP's responsibility to disclose additional fees to you as the client. Such fees are paid out of the portfolio's service charge and ranges anything between (excl VAT):

| MetCl | 4 D Wealth Management | Distributor / LISP | Service Fee (Excl. VAT) |
|-------------|-----------------------|--------------------|-------------------------|
| Up to 0.25% | Up to 0.55% | 0.00% | 0.80% |

TOTAL EXPENSE RATIO:

As at 31 March 2014 the TER for the Fund was 1.07%

The Total Expense Ratio (TER) has been calculated using data from 1 April 2013 until 31 March 2014. The TER % of the average Net Asset Value of the portfolio were incurred as charges, levies and fees related to the management of the portfolio. A higher TER ratio does not necessarily imply a poor return, nor does a low TER imply a good return. The current TER can not be regarded as an indication of future TER's.

Custodian: Standard Executors & Trustees: Tel (021) 441-4100 . Metropolitan Collective Investments (RF) (Pty) Ltd, Parc du Cap Mispel Road Bellville, PO Box 925 Bellville 7536

Fax (012) 675-3889 Call Centre, Tel: 0860 111 899 Registration No 1991/03741/06.

DISCLOSURE

Collective Investment Schemes (CIS) in securities are generally medium to long term investments. The value of participatory interests may go down as well as up and past performance is not necessarily a guide to the future. All CIS are traded at ruling prices and can engage in borrowing and scrip lending. A schedule of fees and charges and maximum commissions is available on request. Commission may be paid and if so, would be included in the overall costs. Forward pricing is used. Fluctuations or movements in exchange rates may cause the value of underlying international investments to go up or down. MET Collective Investments (RF) (Pty) Ltd reserves the right to close and reopen certain portfolios from time to time in order to manage them more efficiently. The Fund may borrow up to 10% of the market value of the portfolio to bridge insufficient liquidity. Different classes of participatory interests apply to certain portfolios, which are subject to different fees and charges. Performance figures quoted are from Morningstar/MoneyMate, as at the date of this factsheet for a lump sum investment, using NAV-NAV prices with income distributions reinvested. Service charges and investment manager charges are calculated and accrued on the daily marketed value of the investment and paid out monthly. MET Collective Investments (RF) (Pty) Ltd is the MET Collective Investments Scheme, and a full member of the Association for Savings and Investment SA. Although reasonable steps have been taken to ensure the validity and accuracy of the information in this document, MET Collective Investments (RF) (Pty) Ltd does not accept any responsibility for any claim, damages, loss or expense, howsoever arising, out of or in connection with the information in this document, whether by a client, investor or intermediary. This document should not be seen as an offer to purchase any specific product and is not to be construed as advice or guidance in any form whatsoever. Investors are encouraged to obtain independent professional investment

