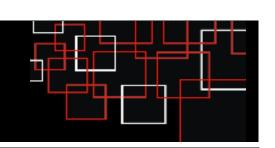


4D CAUTIOUS FUND OF FUNDS 30 November 2012

4D Wealth Management is a licensed Financial Services Provider License Number: 40794



PORTFOLIO OBJECTIVE

The 4D Cautious Fund of Funds is a cautious managed fund of funds portfolio. The primary investment objective of the portfolio is to provide the investor with a high level of income while preserving capital in real terms.

INVESTMENT STRATEGY

Investments to be included in the 4D Cautious Fund of Funds will, apart from assets in liquid form, consist soley of participatory interests and other forms of participation of local and global collective investment schemes, or other similar schemes operated in territories with a regulatory environment which is to the satisfaction of the manager and trustee of a sufficient standard to provide the investor protectionat least equivalent to that in South Africa and which is consistent with the portfolio's primary objective, investing in amongst others equity

securities, property securities, non-equity securities, money market instruments, preference shares and bonds. To provide a limited level of capital protection, the portfolio's equity exposure may be as high as 40% of the portfolio's net asset value. The composition of the portfolio shall reflect the investment structure of a retirement fund with a cautious risk profile and will comply with prudential guidelines.

ABOUT THE PORTFOLIO

Investment Manager: 4D Wealth Managemen

Portfolio Manager: Dean Prigge

Email: coetzeereon@4d.co.za

Telephone: 012 991 9600

Website: www.4d.co.za

Inception Date: 23-Sep-11

Distribution Dates: Declare: 31 Mar, 30 Jun

30 Sep & 31 Dec Pay: 7th of next month

Category: Domestic - AA Pru

Low Equity

Risk: Low Risk

Benchmark: CPI + 2% per annum

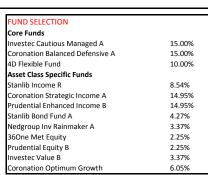
Management Fee: 1.14% (incl. VAT)

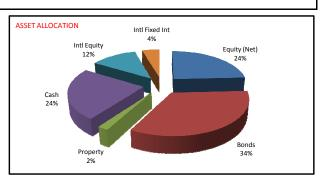
Capital Preservation:

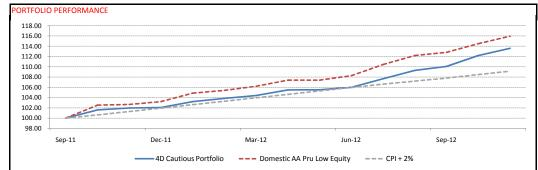
Period: Rolling 12 months

Regulation 28: Compliant

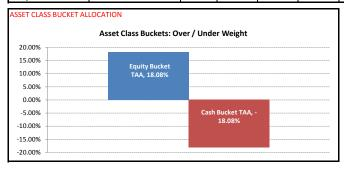
Latest TER: 2.33%







MONTHLY PERFORMA	NCES - Actual Performance	9													
Inception: 23 Sept '11		JAN	FEB	MAR	APR	MAY	JUN	JUL	AUG	SEP	OCT	NOV	DEC	TOTAL	PEER AVE
Year to date	4D Cautious FoF's: 2011										1.60%	0.36%	0.10%	2.07%	3.22%
	Benchmark: 2011										0.63%	0.64%	0.67%	1.95%	
	4D Cautious FoF's: 2012	1.14%	0.58%	0.54%	1.06%	0.02%	0.45%	1.59%	1.49%	0.74%	1.91%	1.25%		11.29%	12.33%
performances	Benchmark: 2012	0.66%	0.63%	0.67%	0.63%	0.67%	0.61%	0.61%	0.57%	0.56%	0.61%	0.60%		7.04%	



Underlying Funds	Fund	Benchmark	Excess Performance
Investec Cautious Managed A	1.24%	1.27%	-0.03%
Coronation Balanced Defensive A	1.52%	1.27%	0.25%
4D Flexible Fund	1.79%	1.53%	0.26%
Stanlib Income Fund R	0.43%	0.42%	0.01%
Coronation Strategic Income A	0.99%	0.74%	0.25%
Prudential Enhanced Income B	1.02%	0.74%	0.28%
Stanlib Bond Fund A	1.13%	0.88%	0.25%
Nedgroup Inv Rainmaker A	1.07%	2.64%	-1.57%
36One Met Equity	2.36%	2.64%	-0.28%
Prudential Equity B	2.00%	2.64%	-0.64%
Investec Value B	0.98%	2.64%	-1.66%
Coronation Optimum Growth	3.72%	2.64%	1.08%

CONTACT DETAILS

4D Wealth Management

4D House, Block 2, 1st Floor, The Boardwalk Lakeside

107 Haymeadow Crescent, Faerie Glen, 0043

Tel. 012 991 6900 | Fax. 086 537 8555 t|| www.4d.co.za



DISCLOSURE

CONTACT DETAILS

4D Wealth Management 4D House, Block 2, 1st Floor, The Boardwalk Lakeside 107 Haymeadow Crescent. Faerie Glen. 0043

Tel. 012 991 6900 | Fax. 086 537 8555 t|| www.4d.co.za

BANKING DETAILS

FIRST NATIONAL BANK

Account holder: Met Collective Investments Ltd-METCI Client Deposit Trust

Account number: 623 614 33784 Branch code: 253-145

Branch Name: Global Transactional Banking

FAIS CONFLICT OF INTEREST DISCLOSURE

Please note that in most cases where the FSP is a related party to 4D Wealth Management and/or Metropolitan, 4D Wealth Management and/or the distributor earns additional fees apart from the FSP's client advisory fees. It is the FSP's responsibility to disclose additional fees to you as the client. Such fees are paid out of the portfolio's service charge and ranges anything between (excl VAT):

MetCI	4D Wealth Management	Distributor	LISP	Service Fee (Excl. VAT)	Performance Fee
Upto 0.35%	Upto 0.90%	Upto 0.45%	none	1.00%	none

TOTAL EXPENSE RATIO:

As at 30 September 2012 the TER for the Fund was 2.33%

The Total Expense Ratio (TER) has been calculated using data from September 2011 until 30 September 2012. The TER % of the average Net Asset Value of the portfolio were incurred as charges, levies and fees related to the management of the portfolio. A higher TER ratio does not necessarily imply a poor return, nor does a low TER imply a good return. The current TER can not be regarded as an indication of future TER's.

Custodian: Standard Executors & Trustees: Tel (021) 401-2286. Metropolitan Collective Investments Limited Parc du Cap Mispel Road Bellville, PO Box 925 Bellville 7535 Tel (021) 940-5982, Fax (021) 940-5885 Call Centre, Tel: 0860 100 279 Registration No 1991/03741/06.

DISCLOSURE

Collective Investment Schemes (CIS) in securities are generally medium to long term investments. The value of participatory interests may go down as well as up and past performance is not necessarily a guide to the future. All CIS are traded at ruling prices and can engage in borrowing and scrip lending. A schedule of fees and charges and maximum commissions is available on request. Commission may be paid and if so, would be included in the overall costs. A fund of fund portfolio is a portfolio that invests in portfolios of collective investment schemes, which levy their own charges, which could result in a higher fee structure for these portfolios. Forward pricing is used. Fluctuations or movements in exchange rates may cause the value of underlying international investments to go up or down. MET Collective Investments Limited reserves the right to close and reopen certain portfolios from time to time in order to manage them more efficiently. The Fund may borrow up to 10% of the market value of the portfolio to bridge insufficient liquidity. Different classes of participatory interests apply to certain portfolios, which are subject to different fees and charges. Performance figures quoted are from Morningstar/MoneyMate, as at the date of this factsheet for a lump sum investment, using NAV-NAV prices with income distributions reinvested. MET Collective Investments Limited is the Manager of the MET Collective Investments Scheme, and a full member of the Association for Savings and Investment SA. Although reasonable steps have been taken to ensure the validity and accuracy of the information in this document, MET Collective Investments Limited does not accept any responsibility for any claim, damages, loss or expense, howsoever arising, out of or in connection with the information in this document, whether by a client, investors are encouraged to obtain independent professional investment and taxation advice before investing with or in any of MET Collective Investments Limited Limited's product.

