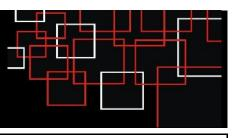


4D MET CAUTIOUS FUND OF FUNDS 31 May 2014

4D Wealth Management is a licensed Financial Services Provider License Number: 40794



# PORTFOLIO OBJECTIVE

The 4D Met Cautious Fund of Funds is a cautious managed fund of funds portfolio. The primary investment objective of the portfolio is to provide the investor with a high level of income while preserving capital in real terms.


#### INVESTMENT STRATEGY

Investments to be included in the 4D Met Cautious Fund of Funds will, apart from assets in liquid form, consist soley of participatory interests and other forms of participation of local and global collective investment schemes, or other similar schemes operated in territories with a regulatory environment which is to the satisfaction of the manager and trustee of a sufficient standard to provide the investor protectionat least equivalent to that in South Africa and which is consistent with the portfolio's primary objective, investing in amongst others equity securities, property securities, non-equity securities, money market instruments, preference shares and bonds. To provide a limited level of capital protection, the portfolio's equity exposure may be as high as 40% of the portfolio's net asset value. The composition of the portfolio shall reflect the investment structure of a retirement fund with a cautious risk profile and will comply with prudential guidelines.

ABOUT THE PORTE	FOLIO	FUND SE	LECTION				Δcc	ET ALLOCATION					
Investment Manager:	4D Wealth Management	Core Fun	ds				A33	LIALLOCATION		Intl Fixed In	t		
0	Ũ	Prudentia	al Inflation I	Plus		15.00%				5%		Equity (Net	)
Portfolio Manager:	Dean Prigge	Coronatio	on Balanced	d Defensive /	4	15.00%		Intl Equi	ty			17%	
		4D Met F	lexible Fund	d		7.00%		15%				1000	
Email:	coetzeereon@4d.co.za	Asset Cla	ss Specific	Funds				-					-
		Allan Gra	y Money M	larket		16.85%							
Telephone:	012 991 9600	Coronatio	on Strategic	: Income A		11.99%							
		Stanlib Ag	gressive In	ncome		17.95%							
Website:	www.4dwealth.co.za							K		18			в
		Nedgroup	o Inv Entrep	oreneur Fund	ł	1.40%		Cash					
Inception Date:	23-Sep-11	36One M	et Equity			1.40%		29%					
	-	Prudentia	al Equity B			1.40%							
Distribution Dates:	Declare: 31 Mar, 30 Jun	Foord Equ	uity R			1.40%							
	30 Sep & 31 Dec									- 1			
Pay: 2nd	working day of next month	Coro Opti	imum Grow	vth		6.59%					Proper	rty	
Distribution 2012:	2.106 cpu	RECM Glo	bal Feeder	r		4.01%					8%		
Distribution 2013:	1.49 cpu	PORTFOI	LIO PERFO	RMANCE									
Valuation Time:	08h30 (T+1)												
Transaction Time:	14h00	143.00	Т										
		138.00											
Category:	SA Multi Asset -	133.00											
	Low Equity										-		
Risk:	Low Risk	128.00										$\sim$	
Benchmark:	CPI + 2% per annum	123.00	+										
OVE	er a rolling 24 month period	118.00											
Management Fee:	1.14% (incl. VAT)	113.00											
Fee Classes	Class A, Class S1	108.00											
Max Commission	3.42% (Incl. VAT)												
Capital Preservation :	:	103.00	den -										
Period:	Rolling 24 months	98.00	-	1	i.		1	1	1	-	1	1	1
Regulation 28:	Compliant		Sep-11	Dec-11	Mar-12	Jun-12	Sep-12	Dec-12	Mar-13	Jun-13	Sep-13	Dec-13	Mar-14
Latest TER: (A)	2.43%					Met Cautious		SA Multi As	ot Low Fault		- CPI + 2%		
Latest TER: (A)	2.4070												

MONTHLY PERFORMA	NCES - Actual Performanc	e													
Inception: 23 Sept '11		JAN	FEB	MAR	APR	MAY	JUN	JUL	AUG	SEP	OCT	NOV	DEC	TOTAL	PEER AVE
	Fund: 2011										1.60%	0.36%	0.10%	2.07%	3.22%
	CPI + 2%: 2011										0.63%	0.64%	0.67%	1.95%	
	Fund: 2012	1.14%	0.58%	0.54%	1.06%	0.02%	0.45%	1.59%	1.49%	0.74%	1.91%	1.25%	0.66%	12.03%	13.32%
Year to date	CPI + 2%: 2012	0.66%	0.63%	0.67%	0.63%	0.67%	0.61%	0.61%	0.57%	0.56%	0.61%	0.60%	0.62%	7.71%	
performances	Fund: 2013	2.38%	-0.23%	1.04%	0.74%	2.15%	-2.17%	1.12%	-0.04%	2.51%	1.47%	-0.15%	1.40%	10.60%	12.66%
	CPI + 2%: 2013	0.63%	0.55%	0.64%	0.63%	0.65%	0.60%	0.62%	0.68%	0.67%	0.65%	0.60%	0.60%	7.78%	
	Fund: 2014	-0.82%	1.32%	0.72%	0.94%	1.05%								3.24%	3.58%
	CPI + 2%: 2014	0.61%	0.58%	0.65%	0.64%	0.67%								3.18%	

# ASSET CLASS BUCKET ALLOCATION



UNDERLYING FUND PERFORMANCES A	NALYSIS		
Underlying Funds	Fund	Benchmark	Excess Performance
Prudential Inflation Plus	1.67%	0.99%	0.68%
Coronation Balanced Defensive A	1.64%	0.99%	0.65%
4D Met Flexible Fund	-0.28%	1.03%	-1.31%
Allan Gray Money Market	0.50%	0.48%	0.01%
Coronation Strategic Income A	0.79%	0.76%	0.03%
Stanlib Aggressive Income	0.56%	0.76%	-0.19%
Nedgroup Inv Entrepreneur Fund	4.16%	1.60%	2.56%
36One Met Equity	1.69%	1.60%	0.10%
Prudential Equity B	1.59%	1.60%	-0.01%
Foord Equity R	1.69%	1.60%	0.09%
Coro Optimum Growth	3.99%	1.60%	2.39%
RECM Global Feeder	-0.30%	1.60%	-1.90%

CONTACT DETAILS

4D Wealth Management

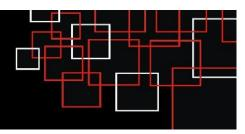
4D House, Block 2, 1st Floor, The Boardwalk Lakeside

107 Haymeadow Crescent, Faerie Glen, 0043

Tel. 012 991 6900 | Fax. 086 537 8555 t|| www.4d.co.za

**met** collective investments





# DISCLOSURE

CONTACT DETAILS 4D Wealth Management 4D House, Block 2, 1st Floor, The Boardwalk Lakeside 107 Haymeadow Crescent, Faerie Glen, 0043 Tel. 012 991 6900 | Fax. 086 537 8555 t|| www.4d.co.za 
 BANKING DETAILS

 FIRST NATIONAL BANK

 Account holder:
 Met Collective Investments Ltd-METCI Client Deposit Trust

 Account number:
 623 614 33784

 Branch code:
 253-145

 Branch Name:
 Global Transactional Banking

### FAIS CONFLICT OF INTEREST DISCLOSURE

Please note that in most cases where the FSP is a related party to 4D Wealth Management and/or Metropolitan Collective Investments (RF) (Pty) Ltd, 4D Wealth Management and/or the distributor earns additional fees apart from the FSP's client advisory fees. It is the FSP's responsibility to disclose additional fees to you as the client. Such fees are paid out of the portfolio's service charge and ranges anything between (excl VAT):

MetCl	4 D Wealth Management	Distributor / LISP	Service Fee (Excl. VAT)
Up to 0 .25%	Up to 0.75%	0.00%	1.00%

# TOTAL EXPENSE RATIO:

As at 31 March 2014 the TER for the Fund (A Class) was 2.43% and (S1 Class) 2.43%

The Total Expense Ratio (TER) has been calculated using data from 1 April 2013 until 31 March 2014. The TER % of the average Net Asset Value of the portfolio were incurred as charges, levies and fees related to the management of the portfolio. A higher TER ratio does not necessarily imply a poor return, nor does a low TER imply a good return. The current TER can not be regarded as an indication of future TER's.

Custodian: Standard Executors & Trustees: Tel (021) 441-4100 . Metropolitan Collective Investments (RF) (Pty) Ltd, Parc du Cap Mispel Road Bellville, PO Box 925 Bellville 7536

Fax (012) 675-3889 Call Centre, Tel: 0860 111 899 Registration No 1991/03741/06. DISCLOSURE

Collective Investment Schemes (CIS) in securities are generally medium to long term investments. The value of participatory interests may go down as well as up and past performance is not necessarily a guide to the future. All CIS are traded at ruling prices and can engage in borrowing and scrip lending. A schedule of fees and charges and maximum commissions is available on request. Commission may be paid and if so, would be included in the overall costs. A fund of fund portfolio is a portfolio that invests in portfolios of collective investment schemes, which levy their own charges, which could result in a higher fee structure for these portfolios. Forward pricing is used. Fluctuations or movements in exchange rates may cause the value of underlying international investments to go up or down. MET Collective Investments (RF) (Pty) Ltd reserves the right to close and reopen certain portfolios from time to time in order to manage them more efficiently. The Fund may borrow up to 10% of the market value of the portfolio to bridge insufficient liquidity. Different classes of participatory interests apply to certain portfolios, which are subject to different fees and charges. Performance figures quoted are from Morningstar/MoneyMate, as at the date of this factsheet for a lump sum investment, using NAV-NAV prices with income distributions reinvested. Service charges and investment San adjudity and accured on the daily marketed value of the investment and paid out monthly. MET Collective Investments (RF) (Pty) Ltd is the Manager of the MET Collective Investments (RF) (Pty) Ltd sen not accept any responsibility for any claim, damages, loss or expense, howsoever arising, out of or in connection with the information in this document, whether by a client, investor or intermediary. This document should not be seen as an offer to purchase any specific product and is not to be cost or wide or guidance in any form whatsoever. Investors are encouraged to obtain independent professional investment and davice before investing wi

