

4D BCI AGGRESSIVE FLEXIBLE FUND OF FUNDS

MANAGED BY: 4D WEALTH MANAGEMENT - AUTHORISED FSP 40794

MINIMUM DISCLOSURE DOCUMENT

31 JULY 2017

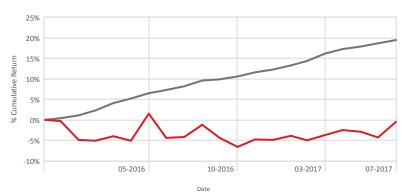
--- INVESTMENT OBJECTIVE

The investment objective of the portfolio is to maximise long term total returns at reduced risk levels compared to equity only portfolios.

--- INVESTMENT UNIVERSE

An aggressively managed flexible fund of funds portfolio aiming to maximise long term total returns at reduced risk levels compared to equity only portfolios. Consisting, apart from assets in liquid form, solely of participatory interests and other forms of participation of local and global collective investment schemes, where schemes are operated outside South Africa, inclusion is subject to a regulatory environment that provides investor protection at least equal to that in South Africa. The underlying portfolios may invest in, amongst others, equity securities, property securities, nonequity securities, money market instruments, preference shares, listed and unlisted financial instruments, bonds and other interest bearing instruments and securities.

PERFORMANCE (Net of Fees)



4D BCI Aggressive Flexible Fund of Funds

Benchmark

Cumulative (%)	1 Year	3 Years	5 Years	10 Years	Since Inception
Fund	3.85	-	-	-	-0.54
Benchmark	10.36	-	-	-	19.47
Annualised (%)					
Fund	3.85	-	-	-	-0.33
Benchmark	10.36	-	-	-	11.31

* Inception date: 05 Jul 2012

** Fund lost performance history due to Classification change on 03 December 2015. Annualised return is the weighted average compound growth rate over the period measured.

Highest and lowest calendar year performance since inception

High	-4.67
Low	-4.67

MONTHLY RETURNS

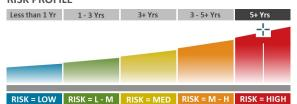
	JAN	FEB	MAR	APR	MAY	JUN	JUL	AUG	SEP	OCT	NOV	DEC	YTD
2017	1.0	-1.1	1.4	1.2	-0.4	-1.4	4.0	-	-	-	-	-	4.61
2016	-4.7	-0.2	1.2	-1.2	7.0	-5.8	0.2	3.2	-3.3	-2.3	1.9	-0.1	-4.67

FUND INFORMATION

Portfolio Manager:	4D Wealth Management		
Launch date:	05 Jul 2012		
Portfolio Value:	R 59 805 055		
NAV Price (Fund Inception):	100 cents		
NAV Price as at month end:	150.57 cents		
JSE Code:	MDAF		
ISIN Number:	ZAE000159612		
ASISA Category:	Worldwide Multi Asset Flexible		
Benchmark:	CPI + 5% p.a.		
Minimum lump sum:	R 25 000		
Minimum monthly Investment:	R 1 000		
Valuation:	Daily		
Valuation time:	08:00 (T+1)		
Transaction time:	14:00		
Date of Income Declaration:	28 February / 31 August		
Date of Income Payment:	2nd working day of Mar/Sep		
Income Distribution (cpu)			
2017 Income Distribution:	0.34 cpu		
2016 Income Distribution:	1.46 cpu		
FEE STRUCTURE			
Annual Service Fee:	(A) 1.14% - (S1) 1.14% (Incl. VAT)		
Initial Advisory Fee (Max):	3.42% (Incl. VAT)		
Annual Advice Fee:	0 - 1.14% (if applicable)		

Initial Fee: 0.00% (Incl. VAT) Performance Fee: None * Total Expense Ratio (TER): 2.57% (Incl. VAT) 0.00% (Incl. VAT) Performance fees incl in TER: Portfolio Transaction Cost: 0.27% (Incl. VAT) **Total Investment Charge:** 2.84% (Incl. VAT)

RISK PROFILE



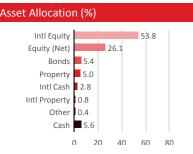
High Risk

- This portfolio has a higher exposure to equities than any other risk profiled portfolio and therefore tend to carry higher volatility due to high exposure
- to equity markets. Expected potential long term returns are high, but the risk of potential capital losses is high as well, especially over shorter periods. Where the asset allocation contained in this MDD reflect offshore
- exposure, the portfolio is exposed to currency risks Therefore, it is suitable for long term investment horizons.





PORTFOLIO HOLDINGS



	Top Holdings (%)	
	CORO OPTIMUM GROWTH FD P	19.8
	CORO TOP 20 FUND D	15.1
	NED INV GLOBAL FEEDER - C	14.1
	CORO GL EQT SELECT FDR D	13.8
	CENTAUR BCI FLEXIBLE FD C	12.0
	DB X TRKS MSCI WORLD INDE	9.7
	4D BCI FLEXIBLE FUND A	7.4
	SESFIKILE SCI PROP FD B2	4.0
	ALLAN GRAY BOND FUND A	3.2
	CASH - PRINCIPAL OEICS - 4D BCI AF FOF	0.9

INFORMATION AND DISCLOSURES

Risks

Where foreign securities are included in the portfolio there may be additional risks such as potential constraints on liquidity and repatriation of funds, macroeconomic risk, political risk, foreign exchange risk, tax risk, settlement risk as well as potential limitations on the availability of market information. Certain investments - including those involving futures, options, equity swaps, and other derivatives may give rise to substantial risk and might not be suitable for all investors.

* Total Expense Ratio (TER)

Please note: A higher TER ratio does not necessarily imply a poor return, nor does a low TER imply a good return. The current TER cannot be regarded as an indication of future TER's. Transaction Costs are a necessary cost in administering the Fund and impacts Fund returns. It should not be considered in isolation as returns may be impacted by many other factors over time including market returns, the type of Fund, the investment decisions of the investment manager and the TER. The TER and Transaction cost is calculated for the 3 year period / since inception (annualised) ending 31 March 2017.

Effective Annual Cost: Boutique Collective Investments adopted the ASISA Standard on Effective Annual Cost ("EAC"). The EAC measure allows you to compare charges on your investments as well as their impact on your investment returns prior to investing. For further information regarding the ASISA Standard on Effective Annual Cost and access to the EAC calculator please visit our website at www.bcis.co.za.

Fund

* Total Expense Ratio (TER)		Transactional Cost (TC)	Total Investment Charge (TER & TC)		
	2.57%	0.27%	2.84%		
	Of the value of the Fund was incurred as expenses relating to the administration of the Fund.	Of the value of the Fund was incurred as costs relating to the buying and selling of the assets underlying the Fund.	Of the value of the Fund was incurred as costs relating to the investment of the Fund.		

FAIS Conflict of Interest Disclosure

Please note that your financial advisor may be a related party to the co-naming partner and/or BCI. It is your financial advisor's responsibility to disclose all fees he/she receives from any related party. The portfolio's TER includes all fees paid by portfolio to BCI, the trustees, the auditors, banks, the co-naming partner, underlying portfolios, and any other investment consultants/managers as well as distribution fees and LISP rebates, if applicable. The portfolio's performance numbers are calculated net of the TER expenses. The investment manager earns a portion of the service charge and performance fees where applicable. In some instances portfolios invest in other portfolios which form part of the BCI Scheme. These investments will be detailed in this document, as applicable.

Investment Manager

4D Wealth Management (Pty) Ltd is an authorised Financial Service Provider FSP 40794.

+ Additional information, including application forms, annual or quarterly reports can be obtained from BCI, free of charge or can be accessed on our website www.bcis.co.za.

Custodian / Trustee Information

Tel: 021 441 4100

The Standard Bank of South Africa Limited

- --- Valuation takes place daily and prices can be viewed on our website (www.bcis.co.za) or in the daily newspaper.
- + Actual annual performance figures are available to existing investors on request.
- + Upon request the Manager will provide the investor with portfolio quarterly investment holdings reports.

Management Company Information

Boutique Collective Investments (RF) (Pty) Limited Catnia Building, Bella Rosa Village, Bella Rosa Street, Bellville, 7530 Tel: 021 007 1500/1/2 021 914 1880 + Fax: 086 502 5319 + Email: clientservices@bcis.co.za + www.bcis.co.za **BOUTIQUE** -- COLLECTIVE INVESTMENTS

DISCLAIMER

Boutique Collective Investments (RF) (Pty) Ltd ("BCI") is a registered Manager of the Boutique Collective Investments Scheme, approved in terms of the Collective Investments Schemes Control Act, No 45 of 2002 and is a full member of ASISA. Collective Investment Schemes in securities are generally medium to long term investments. The value of participatory interests may go up or down and past performance is not necessarily an indication of future performance.BCI does not guarantee the capital or the return of a portfolio. Collective Investments are traded at ruling prices and can engage in borrowing and scrip lending. A schedule of fees, charges and maximum commissions is available on request. BCI reserves the right to close the portfolio to new investors and reopen certain portfolios from time to time in order to manage them more efficiently. Additional information, including application forms, annual or quarterly reports can be obtained from BCI, free of charge. Performance figures quoted for the portfolio are from Morningstar, as at the date of this minimum disclosure document for a lump sum investment, using NAV-NAV with income reinvested and do not take any upfront manager's charge into account. Income distributions are declared on the ex-dividend date. Actual investment performance will differ based on the initial fees charge applicable, the actual investment date, the date of reinvestment and dividend withholding tax. BCI retains full legal responsibility for the third party named portfolio. Although reasonable steps have been taken to ensure the validity and accuracy of the information in this document, BCI does not accept any responsibility for any claim, damages, loss or expense, however it arises, out of or in connection with the information in this document, BCI does not encouraged to obtain independent professional investment and taxation advice before investing with or in any of BCI's products. A fund of funds is a portfolio that invests in portfolios of collective investment schemes that levy thei