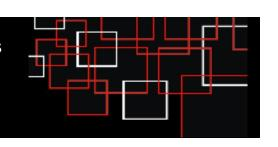


4D MET AGGRESSIVE FLEXIBLE FUND OF FUNDS 31 December 2013

4D Wealth Management License Number: 40794 nent is a licensed Financial Services Provider



PORTFOLIO OBJECTIVE

The 4D Met Aggressive Flexible Fund of Funds is an aggressively managed flexible fund of funds portfolio. The investment objective of the portfolio is to maximise long term total returns at reduced risk levels compared to equity only portfolios

INVESTMENT STRATEGY

Investments to be included in the 4D Met Aggressive Flexible Fund of Funds will, apart from assets in liquid form, consist soley of participatory interests and other forms of participation of local and global collective investment schemes, or other similar schemes operated in territories with a regulatory environment which is to the satisfaction of the manager and trustee of a sufficient standard to provide the investor protectional least equivalent to that in South Africa and which is consistent with the portfolio's primary objective, investing in amongst others equity securities, property securities, non-equity securities, money market instruments, preference shares and bonds. The manager shall have the maximum flexibility to vary assets between various markets and asset classes to reflect changing economic and market conditions.

15.00%

ABOUT THE PORTFOLIO

Investment Manager: 4D Wealth Managemen

Portfolio Manager: Dean Prigge

Email: coetzeereon@4d.co.za

012 991 9600 Telephone:

Website: www.4d.co.za

Inception Date: 05-Jul-12

Distribution Dates: Declare: 30 Jun &

31-Dec

Pay: 2nd working day of next month

Distribution 2012: 1.782 cpu Distribution 2013: 1.198 cpu Valuation Time: 08h00 (T+1) Transaction Time: 13h00

SA Multi Asset -Category:

Flexible High Risk

Risk: Benchmark: CPI + 5% per annum

over a rolling 24 month period

Management Fee: 1.14% (incl. VAT) Fee Classes Class A, Class S1 Max Commission 3.42% (Incl. VAT)

Capital Preservation

Period: Rolling 24 months Regulation 28: Non Compliant _atest TER: (A) 3.29%

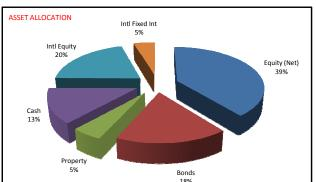
3.29%

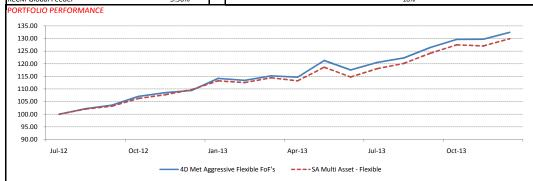
atest TER: (S1

Coronation Market Plus 15.00% 4D Flexible Fund 7.00% Asset Class Specific Funds Stanlib Income R 7.56% Coronation Strategic Income A 5.04% Prudential Enhanced Income B 5.04% 7.56% Stanlib Aggressive Income Nedgroup Inv Property Fund 1.10% Nedgroup Inv Entrepreneur Fund 5.21% 36One Met Equity 5.21% Prudential Equity B 5.21% Foord Equity R 5.21% Coro Optimum Growth 10.32% RECM Global Feeder 5.56%

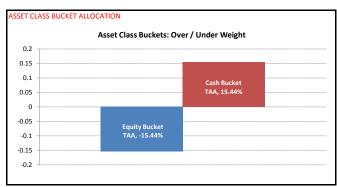
UND SELECTION

Core Funds PSG Flexible Fund





MONTHLY PERFORMANCES - Actual Performance															
Inception: 5 Jul '12		JAN	FEB	MAR	APR	MAY	JUN	JUL	AUG	SEP	OCT	NOV	DEC	TOTAL	PEER AVE
Year to date	Fund: 2011													0.00%	
	CPI + 5%: 2011													0.00%	
	Fund: 2012								2.18%	1.37%	3.37%	1.35%	0.82%	9.41%	9.74%
	CPI + 5%: 2012								0.81%	0.79%	0.85%	0.83%	0.86%	4.20%	
	Fund: 2013	4.36%	-0.67%	1.58%	-0.45%	5.72%	-3.09%	2.57%	1.46%	3.35%	2.57%	0.04%	2.13%	21.05%	18.40%
performances	CPI + 5%: 2013	0.86%	0.76%	0.88%	0.86%	0.88%	0.83%	0.86%	0.92%	0.89%	0.89%	0.82%	0.84%	10.78%	



CONTACT DETAILS

4D Wealth Management

4D House, Block 2, 1st Floor, The Boardwalk Lakeside

107 Haymeadow Crescent, Faerie Glen, 0043 Tel. 012 991 6900 | Fax. 086 537 8555 t|| www.4d.co.za

Underlying Funds	Fund	Benchmark	Excess Performance
PSG Flexible Fund	3.06%	2.28%	0.77%
Coronation Market Plus	2.90%	2.28%	0.62%
4D Met Flexible Fund	-0.45%	1.71%	-2.16%
Stanlib Income R	0.51%	0.44%	0.07%
Coronation Strategic Income A	0.97%	0.98%	-0.01%
Prudential Enhanced Income B	0.94%	0.98%	-0.04%
Stanlib Aggressive Income	0.69%	0.98%	-0.29%
Nedgroup Inv Property Fund	0.91%	1.00%	-0.09%
Nedgroup Inv Entrepreneur Fund	1.84%	2.98%	-1.14%
36One Met Equity	3.25%	2.98%	0.26%
Prudential Equity B	3.05%	2.98%	0.06%
Foord Equity R	2.79%	2.98%	-0.19%
Coro Optimum Growth	4.22%	2.98%	1.24%
RECM Global Feeder	3.64%	2.98%	0.66%





DISCLOSURE

CONTACT DETAILS
4D Wealth Management
4D House, Block 2, 1st Floor, The Boardwalk Lakeside
107 Haymeadow Crescent, Faerie Glen, 0043
Tel. 012 991 6900 | Fax. 086 537 8555 t|| www.4d.co.za

BANKING DETAILS FIRST NATIONAL BANK

Account holder: Met Collective Investments Ltd-METCI Client Deposit Trust

Account number: 623 614 33784 **Branch code**: 253-145

Branch Name: Global Transactional Banking

FAIS CONFLICT OF INTEREST DISCLOSURE

Please note that in most cases where the FSP is a related party to 4D Wealth Management and/or Metropolitan, 4D Wealth Management and/or the distributor earns additional fees apart from the FSP's client advisory fees. It is the FSP's responsibility to disclose additional fees to you as the client.

Such fees are paid out of the portfolio's service charge and ranges anything between (excl VAT):

MetCl	4 D Wealth Management	Distributor / LISP	Service Fee (Excl. VAT)
Up to 0.25%	Up to 0.75%	0.00%	1.00%

TOTAL EXPENSE RATIO:

As at 30 September 2013 the TER for the Fund (A Class) was 3.29% and (S1 Class) 3.29%

The Total Expense Ratio (TER) has been calculated using data from 1 October 2012 until 30 September 2013. The TER % of the average Net Asset Value of the portfolio were incurred as charges, levies and fees related to the management of the portfolio. A higher TER ratio does not necessarily imply a poor return, nor does a low TER imply a good return. The current TER can not be regarded as an indication of future TER's.

Custodian: Standard Executors & Trustees: Tel (021) 441-4100 . Metropolitan Collective Investments Limited Parc du Cap Mispel Road Bellville, PO Box 925 Bellville 7535 Fax (012) 675-3889 Call Centre, Tel: 0860 111 899 Registration No 1991/03741/06.

DISCLOSURE

Collective Investment Schemes (CIS) in securities are generally medium to long term investments. The value of participatory interests may go down as well as up and past performance is not necessarily a guide to the future. All CIS are traded at ruling prices and can engage in borrowing and scrip lending. A schedule of fees and charges and maximum commissions is available on request. Commission may be paid and if so, would be included in the overall costs. A fund of fund portfolio is a portfolio that invests in portfolios of collective investment schemes, which levy their own charges, which could result in a higher fee structure for these portfolios. Forward pricing is used. Fluctuations or movements in exchange rates may cause the value of underlying international investments to go up or down. MET Collective Investments Limited reserves the right to close and reopen certain portfolios from time to time in order to manage them more efficiently. The Fund may borrow up to 10% of the market value of the portfolio to bridge insufficient liquidity. Different classes of participatory interests apply to certain portfolios, which are subject to different fees and charges. Performance figures quoted are from Morningstar/MoneyMate, as at the date of this factsheet for a lump sum investment, using NAV-NAV prices with income distributions reinvested. Service charges and investment manager charges are calculated and accrued on the daily marketed value of the investment and paid out monthly. MET Collective Investments Limited is the Manager of the MET Collective Investments Scheme, and a full member of the Association for Savings and Investment SA. Although reasonable steps have been taken to ensure the validity and accuracy of the information in this document, MET Collective Investments Limited does not accept any responsibility for any claim, damages, loss or expense, howsoever arising, out of or in connection with the information in this document, whether by a client, investor or intermediary. This document should not be s

