

## **4D BCI AGGRESSIVE FLEXIBLE FUND OF FUNDS**

MANAGED BY: 4D WEALTH MANAGEMENT

31 AUGUST 2014

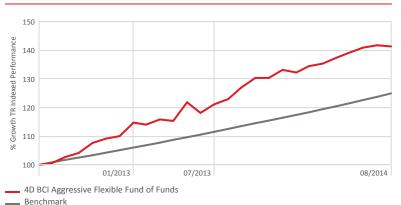
## -}-

### **INVESTMENT STRATEGY**

An aggressively managed flexible fund of funds portfolio aiming to maximise long term total returns at reduced risk levels compared to equity only portfolios. Consisting, apart from assets in liquid form, solely of participatory interests and other forms of participation of local and global collective investment schemes, where schemes are operated outside South Africa, inclusion is subject to a regulatory environment that provides investor protection at least equal to that in South Africa. The portfolio will mainly invest in amongst others equity, property and non-equity securities, bonds, preference shares and money market instruments based portfolios.

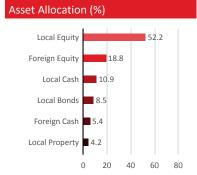
## ---

### **PORTFOLIO PERFORMANCE**



	Cumulative (%)		Annualised (%)	
	Fund	Benchmark	Fund	Benchmark
1 Month	-0.32	0.92		
1 Year	14.96	11.01	14.96	11.01
3 Year	-	-	-	-
5 Year	-	-	-	-
Since Inception	41.27	24.87	17.37	10.83

# --- PORTFOLIO HOLDINGS



36One Flexible Opportunity	16.7
PSG Flexible Fund A	16.7
Coronation Market Plus	16.7
36One Met Equity	12.1
Foord Equity R	12.1
Coronation Strategic Income A	10.8
Coro Optimum Growth	5.2
RECM Global Feeder	5.2
Stanlib Aggressive Income	2.7
4D Flexible Fund	2.0

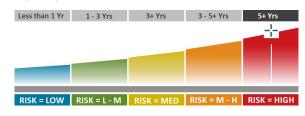
#### **FUND INFORMATION**

Portfolio Manager:	4D Wealth Management	
Launch date:	05 Jul 2012	
Original buying price:	100.00	
Portfolio Value:	R 43 718 478	
NAV Price as at month end:	139.11	
JSE Code:	MDAF	
ISIN Number:	ZAE000159612	
ASISA Category:	SA - Multi Asset - Flexible	
Benchmark:	CPI + 5% p.a. over a rolling 24 month period	
2014 Income Distribution:	0.84 cpu	
Date of Income Declaration:	28 February / 31 August	
Date of Income Payment:	2nd working day of Mar/Sep	
Valuation time:	15:00	
Transaction time:	14:00	
Minimum lump sum:	R 10 000	
Minimum monthly Investment:	R 500	

### **FEE STRUCTURE**

Advisory Fee (Max):	3.42 % (Inc. VAT)
Annual Service Fee:	1.14 % (Inc. VAT)
Performance Fee:	None

### **RISK PROFILE**



### **TOTAL EXPENSE RATIO (TER)**

TOTAL LEK (%): 3.3	Total TER (%):	3.3
--------------------	----------------	-----

Please note: the TER has been calculated using data from "01 July 2013 until 30 June 2014". The TER is disclosed as % of the average Net Asset Value of the portfolio that were incurred as charges, levies and fees related to the management of the portfolio and underlying portfolios. The TER is calculated quarterly but may additionally be re-calculated with effect from any significant portfolio restructurings and/or fee changes occurring.

A higher TER ratio does not necessarily imply a poor return, nor does a low TER imply a good return. The current TER cannot be regarded as an indication of future TER's.





Custodian: Standard Executors & Trustees: Tel (021) 441-4100. Boutique Collective Investments (RF) (Pty) Limited, Unit AC13, Ground Floor, Acorn House, c/o Old Oak and Durban Road, Bellville, 7530. Tel: 021 007 1500/1/2 Email: cilentservices@bcis.co. 2a. Registration No 2003/024082/07. Collective Investment Schemes (Cl5) in securities are generally medium to long term investments. The value of participatory interests may go down as well as up and past performance is not necessarily a guide to the future. All Cl5 are traded at ruling prices and can engage in borrowing and scrip lending. A schedule of fees and charges and maximum commissions is available on request. Commission may be paid and if so, would be included in the overall costs. A fund of fund portfolio is a portfolio that invests in portfolios of collective investments schemes, which levy their own charges, which could result in a higher fee structure for these portfolios. Forward pricing is used. Fluctuations or movements in exchange rates may cause the value of underlying international investments to go up or down. Boutique Collective Investments (RF) (Pty) Limited reserves the right to close and reopen certain portfolios from time to time in order to manage them more efficiently. The Fund may borrow up to 10% of the market value of the portfolio to bridge insufficient liquidity. Different classes of participatory interests apply to certain portfolios, which are subject to different fees and charges. Performance figures quoted are from Morningstar, as at the date of this factsheet for a lump sum investment, using NAV-NAV prices with income distributions reinvested. Service charges and investment manager charges are calculated and accrued on the daily marketed value of the investment and paid out monthly. Boutique Collective Investments (RF) (Pty) Limited is the Manager of the Boutique Collective Investments (RF) (Pty) Limited does not accept any responsibility for any claim, damages, loss or expense, howsoever arising, out of or in connection with th